Monthly Report 01/01/2010 - 01/31/2010

For spectre-association.org

Unique Visits

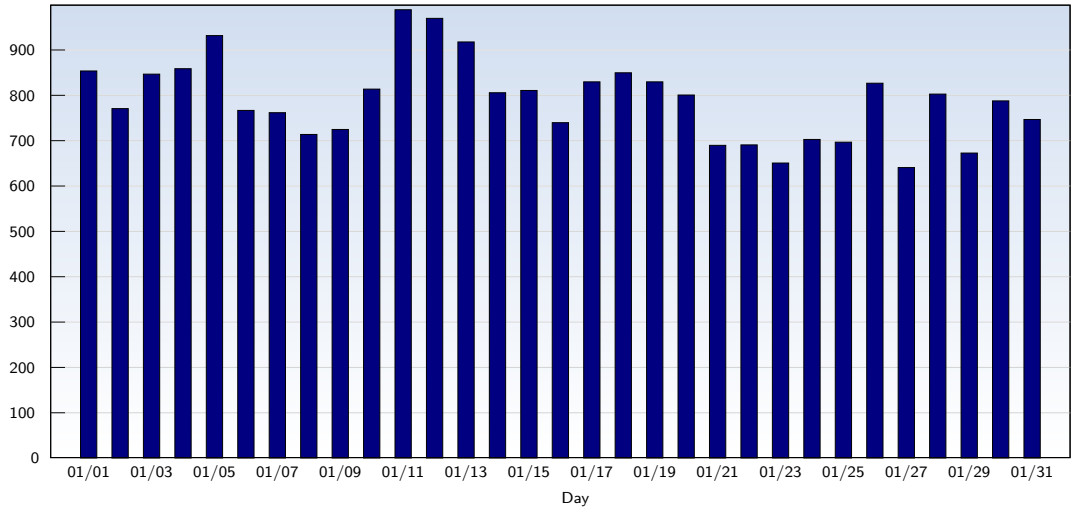

Date		Amount
Friday	01/01/2010	854
Saturday	01/02/2010	771
Sunday	01/03/2010	847
Monday	01/04/2010	859
Tuesday	01/05/2010	932
Wednesday	01/06/2010	767
Thursday	01/07/2010	762
Friday	01/08/2010	714
Saturday	01/09/2010	725
Sunday	01/10/2010	814
Monday	01/11/2010	989
Tuesday	01/12/2010	970
Wednesday	01/13/2010	918
Thursday	01/14/2010	806
Friday	01/15/2010	811
Saturday	01/16/2010	740

Date		Amount
Sunday	01/17/2010	830
Monday	01/18/2010	850
Tuesday	01/19/2010	830
Wednesday	01/20/2010	801
Thursday	01/21/2010	690
Friday	01/22/2010	691
Saturday	01/23/2010	651
Sunday	01/24/2010	703
Monday	01/25/2010	697
Tuesday	01/26/2010	827
Wednesday	01/27/2010	641
Thursday	01/28/2010	803
Friday	01/29/2010	673
Saturday	01/30/2010	788
Sunday	01/31/2010	747
	Total	**24501**

This analysis summarizes multiple page impressions of an individual visitor into unique visits. A visitor is counted as an unique visit when requesting at least one page. If more than 30 minutes have elapsed since the first page impression, further requests will be counted as a new unique visit.

Page Views

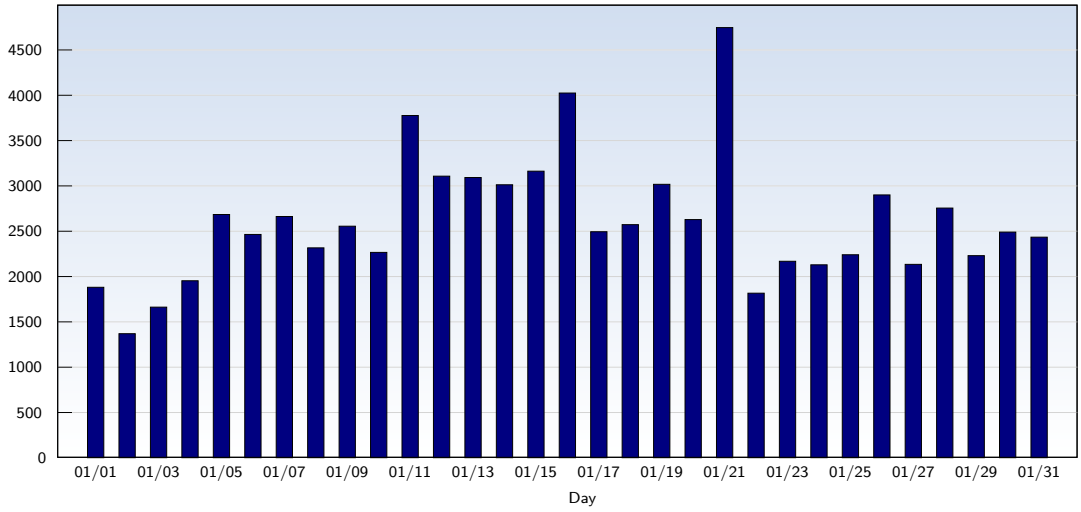

Date		Amount
Friday	01/01/2010	1883
Saturday	01/02/2010	1371
Sunday	01/03/2010	1664
Monday	01/04/2010	1955
Tuesday	01/05/2010	2686
Wednesday	01/06/2010	2466
Thursday	01/07/2010	2664
Friday	01/08/2010	2318
Saturday	01/09/2010	2557
Sunday	01/10/2010	2268
Monday	01/11/2010	3778
Tuesday	01/12/2010	3109
Wednesday	01/13/2010	3094
Thursday	01/14/2010	3014
Friday	01/15/2010	3164
Saturday	01/16/2010	4026

Date		Amount
Sunday	01/17/2010	2496
Monday	01/18/2010	2574
Tuesday	01/19/2010	3019
Wednesday	01/20/2010	2630
Thursday	01/21/2010	4748
Friday	01/22/2010	1818
Saturday	01/23/2010	2170
Sunday	01/24/2010	2131
Monday	01/25/2010	2242
Tuesday	01/26/2010	2902
Wednesday	01/27/2010	2136
Thursday	01/28/2010	2757
Friday	01/29/2010	2232
Saturday	01/30/2010	2492
Sunday	01/31/2010	2436
	Total	**80800**

These statistics show all successful page views (also known as page impressions) and the time they were made. Only fully loaded pages are counted. Individual images and components are not included.

Pages per Visit

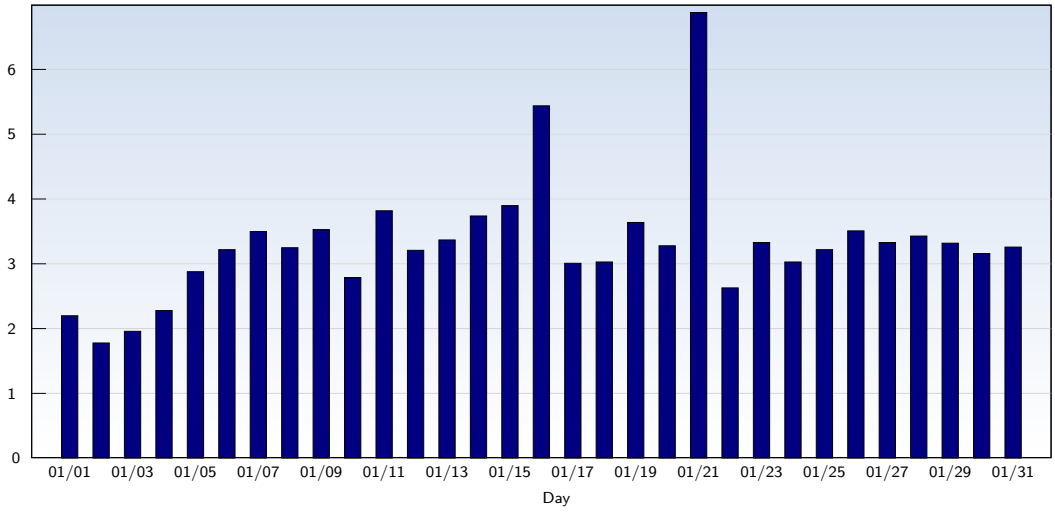

Date		Amount
Friday	01/01/2010	2.20
Saturday	01/02/2010	1.78
Sunday	01/03/2010	1.96
Monday	01/04/2010	2.28
Tuesday	01/05/2010	2.88
Wednesday	01/06/2010	3.22
Thursday	01/07/2010	3.50
Friday	01/08/2010	3.25
Saturday	01/09/2010	3.53
Sunday	01/10/2010	2.79
Monday	01/11/2010	3.82
Tuesday	01/12/2010	3.21
Wednesday	01/13/2010	3.37
Thursday	01/14/2010	3.74
Friday	01/15/2010	3.90
Saturday	01/16/2010	5.44

Date		Amount
Sunday	01/17/2010	3.01
Monday	01/18/2010	3.03
Tuesday	01/19/2010	3.64
Wednesday	01/20/2010	3.28
Thursday	01/21/2010	6.88
Friday	01/22/2010	2.63
Saturday	01/23/2010	3.33
Sunday	01/24/2010	3.03
Monday	01/25/2010	3.22
Tuesday	01/26/2010	3.51
Wednesday	01/27/2010	3.33
Thursday	01/28/2010	3.43
Friday	01/29/2010	3.32
Saturday	01/30/2010	3.16
Sunday	01/31/2010	3.26
	Average	**3.30**

The average number of pages opened per unique visit. Only fully loaded pages are counted.

Top 10 Popular Pages

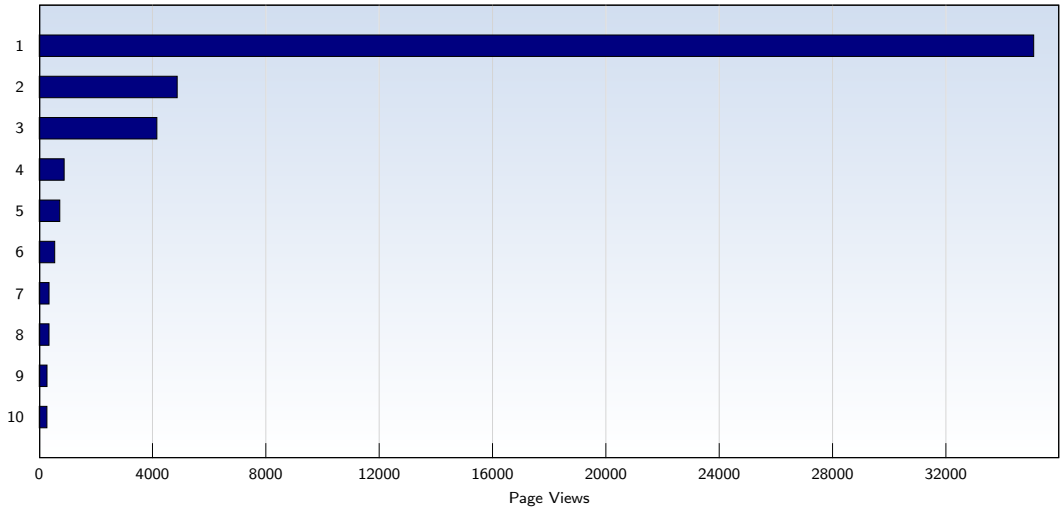

Rank	Page	Amount	%
1	spectre%2Dassociation.org/tinc	35103	43
2	spectre%2Dassociation.org/SpectreAnimals.pdf	4876	6
3	spectre%2Dassociation.org/	4159	5
4	spectre%2Dassociation.org/Merchandise.htm	887	1
5	spectre%2Dassociation.org/index.htm	733	0
6	spectre%2Dassociation.org/historySpectre.htm	554	0
7	spectre%2Dassociation.org/afghanistan.htm	354	0
8	spectre%2Dassociation.org/deceased_Spectres.htm	353	0
9	spectre%2Dassociation.org/vietnam15.htm	282	0
10	spectre%2Dassociation.org/Member_Uploads.htm	279	0
	Total	**80800**	

These statistics show you the most frequently called pages.

Top 10 Referer Domains

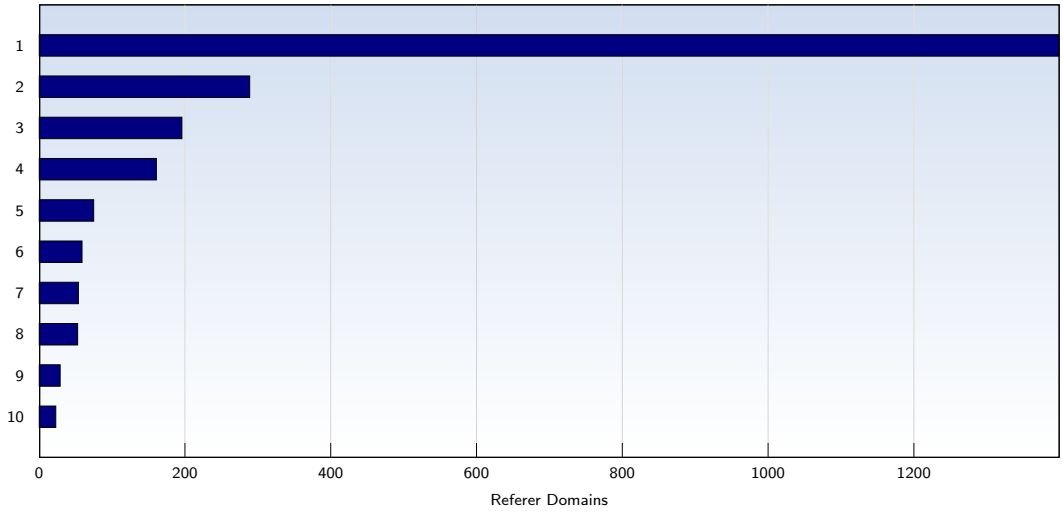

Rank	Domain	Amount	%
1	google.com	1399	5
2	yahoo.com	289	1
3	wikipedia.org	196	0
4	bing.com	161	0
5	google.co.uk	75	0
6	google.de	59	0
7	facebook.com	54	0
8	google.ca	53	0
9	google.fr	29	0
10	aol.com	23	0
	Total	**2900**	

2900 out of 24501 visits contained a referer that could be evaluated.This analysis shows domains referring to your site. Subpages are summarized under the main domain.